# EUROPEAN PERSPECTIVE ON THE GLOBAL DEVELOPMENT OF ACCOUNTANCY EDUCATION 2000 – 2010



C

# **Performance Measurement**

# **Learning Objectives**








> Development





### 10 year "look back" on events

- ✓ New EU countries
- Accelerating globalization and rise of BRIC countries
- ☑ EU debt crisis
- ☑ Public interest oversight boards



### Impact of events

- Greater regulatory oversight and proposed new laws, rules and regulation
- ★ Emphasis on implementation—closing the compliance gaps
- Donor emphasis on monitoring country progress
- → Spotlight on IPASA and Public Financial Mgnt
- Accelerating harmonization and convergence of IFRS and GAP

### Impact on education

- ≈ Curriculum changes
- ≈ Higher expectation on skills
- ≈ Financial constraints
- ≈ Closing the gaps
- More emphasis on innovation & technology transfer

### **Performance Measurement**





- We assume? Or know?
- In which direction? Positive? Negative?
- By how much?
- Who are reformers? Who lag?

**Answers - Measure** 

### Performance Measurement and Results Oriented Development

**Monitoring Performance** 

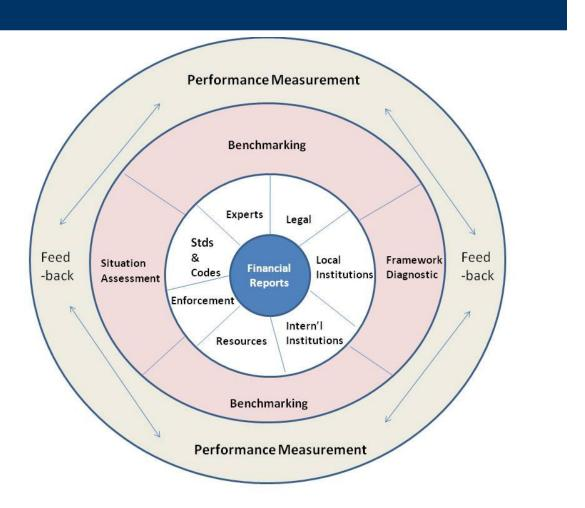
Performance Measurement

**Program Implementation** 

Program Design

C\*

### **Elements of Performance Measurement**



### Framework of Performance Measurement

- Identify benchmarks
  - ≈ Standards and best practices
  - ≈ Laws, rules, regulations, policies
- □ Time period
- Survey instruments
- Respondents
- □ Quality assurance
- Statistical assumptions
- Evaluation of results
  - ≈ Comparison
  - ≈ Correlation
  - ≈ testing

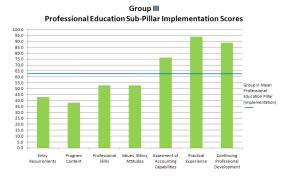




#### Framework of Performance Measurement

#### Quantitative Measurement

- ☑ Indices
  - ✓ Pros
    - ☑ Reduce complex multi-dimensional economic data to an index or composite indices
    - **☑** Better focus and direct policy debates
    - **☑** Compares
    - ☑ Enhances data visualization



#### Framework of Performance Measurement

- Quantitative Measurement
  - ☑ Indices
    - **☑** Cons
      - ☑ High degree of human influence subjective assumptions

      - ☑ Can be "too" simple

Fact remains – Indices are popular

# Institutional Capacity Regulatory Framework

Public Sector > <u>Bodies</u>

≠ Legislative

≠ Executive

≠ Judicial

> Elements

≠ Parliamentary Laws

≠ Decrees

≠ Rules & Regulation

≠ Monitoring/Compliance

≠ Enforcement

≠ Quality Assurance

≠ Governance

# Institutional Capacity The Profession

PrivateSector

### **>**Bodies

- ≠ Professional Association
- ≠ Acc't/Audit Firms
- ≠ Businesses
- ≠ Standard Setters

### > Elements

- ≠ Standard Setting
- Monitoring & Compliance
- ≠ Translation
- ≠ Promulgate Best Practices
- ≠ Education/Training
- ≠ Enforcement
- ≠ Quality Assurance
- ≠ Ethics
- ≠ Advocacy

C∗

# Institutional Capacity Education

<u>Human</u>	<u>Bodies</u>	Elements
<b>Capacity</b>	≠Schools (Prim/Sec)	≠General Education
	≠Universities	≠Core Business
	≠Education Providers	≠Accountancy
	≠Public Entities	≠CPD
	≠CPD Providers	≠Professional Experience
	≠Prof. Associations	≠Training
	≠Global/Regional	≠Enforcement
	Providers	≠Ethics

### **Capacity Development**

Resource Providers **Bodies** 

≠Donor

Agencies

≠Intern'l NGOs

≠Professional

Associations

≠Acc't/Audit

Firms

≠Gov't Agencies

≠National NGOs

≠Multi & Bilateral

Institutes

**Elements** 

≠Technical

Assistance

≠Direct Budget

Support

≠Harmonization

≠Twinning

(Mentoring)

≠Action Plans

≠Training

**≠**Coordination

C\*

15

### The Development Agenda

Accountancy Infrastructure

Capital Markets

**Financial Architecture** 

Investment

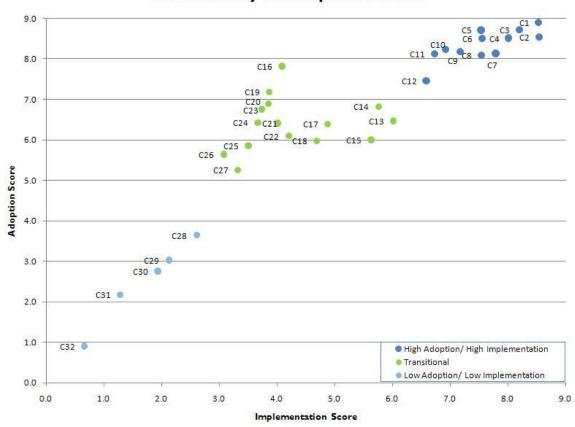
Improve Standard of Living

**Poverty Alleviation** 

C\*

# ADI & Adoption vs. Implementation

#### **Accountancy Development Index**



## The End

